

### ANNUAL UPDATE

**NASGW Expo & Annual Meeting** 

Sponsored by:






### **OVERVIEW**

- Introductions
- Thank you
- Latest updates to SCOPE
- Outlook for 2024
- Market Analysis
- Open Discussion









### TEAM SCOPE



Easton Kuboushek

Director of Data Programs
+1 (563) 379-6665
easton@nasgw.org



Tom Hopper
Sr. Data Analyst
+1 (336) 391-2245
thopper@nasgw.org

#### Ben Fjare

Web Developer/PLX Mastermind

**Gregg Alexander** 

Marketing

**Coby Gardner** 


Data Science & Visiuals



### SPONSOR




Moving Your Business Forward



### **PARTNERS**






### **PARTNERS**





### **PARTNERS**

## 20RCHID








Distribution Sales & Inventory Data Platform



Retail Point-of-Sale Data Platform



### SCOPE DLX UPDATES

#### **SCOPE DLX Expanded with New Distributors**

- Primary Arms
- MGE
- 2<sup>nd</sup> Amendment Wholesale



SCOPE DLX now has 20 distributors and a market representation of ~70% of all new and imported firearms.





### SCOPEDIX DISTRIBUTOR PARTNERS















































### SCOPE DLX UPDATES

#### **Weekly Inventory**

 Inventory snapshots and weeks of supply calculations are now on a weekly cadence (used to be monthly)















### FEATURE UPDATES

#### Introducing the SCOPE API

- SCOPE can now integrate data directly with internal user systems
- API ready for both SCOPE DLX and CLX
- Must be an active SCOPE partner in good standing

#### SCOPE API DOCUMENTATION






### PARTNER UPDATES


#### **Partner Success Plans**

- Tom meeting with users monthly to review snapshots and best practices
- Improves regular use of data, ongoing training
- Serve as an extension of your team


Get started by contacting Tom at <a href="mailto:thopper@nasgw.org">thopper@nasgw.org</a>



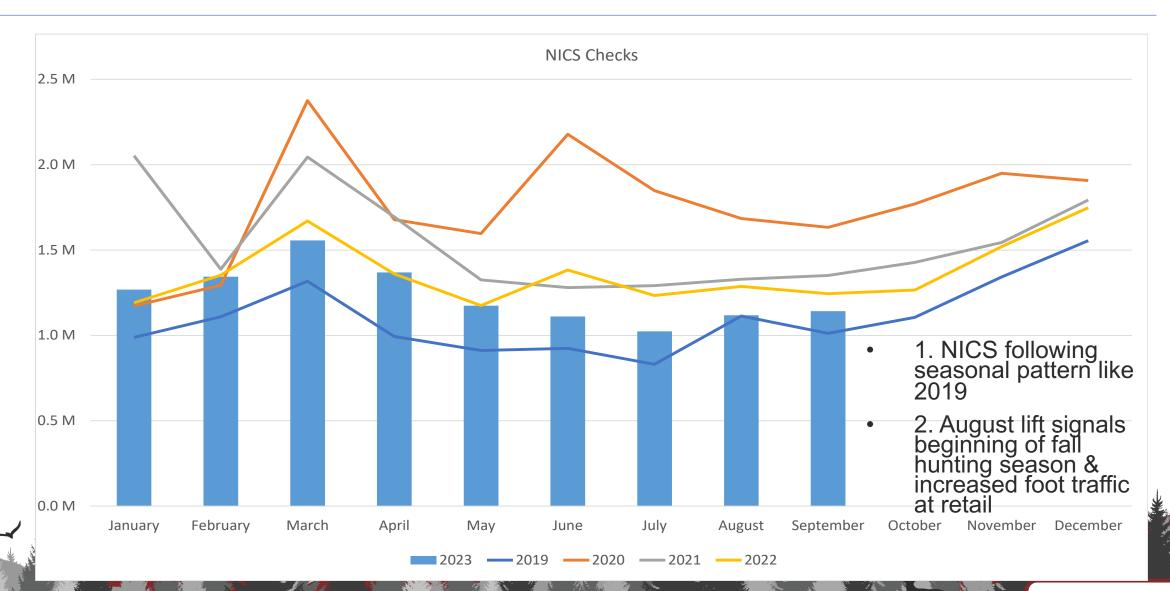
# SCOPE SCOPE QUESTIONS?








### **NICS**







### **Firearms**



### **Firearms**

Sales by Amount		CLX			DLX					
Category	CY AMT	PY AMT	PY AMT Var		PY Ship AMT	Var				
HANDGUN	\$81.3M	\$97.3M	-16.5%	\$1449.5M	\$1644.5M	-11.9%				
RIFLE	\$23.3M	\$20.4M	14.4%	\$574.5M	\$551.9M	4.1%				
MSR	\$23.1M	\$32.1M	-28.2%	\$274.0M	\$358.6M	-23.6%				
SHOTGUN	\$10.2M	\$10.9M	-6.6%	\$223.2M	\$251.3M	-11.2%				
Total	\$137.9M	\$160.7M	-14.2%	\$2521.1M	\$2806.3M	-10.2%				

Sales by Quantity		DLX				
Category	CY Qty	PY Qty	Var	CY Ship Qty	PY Ship Qty	Var
HANDGUN	131.7K	151.1K	-12.8%	3,107.2K	3,684.9K	-15.7%
RIFLE	28.7K	24.7K	16.1%	1,008.7K	1,042.2K	-3.2%
MSR	23.0K	30.8K	-25.3%	369.0K	479.0K	-23.0%
SHOTGUN	18.6K	22.3K	-16.7%	473.2K	574.4K	-17.6%
Total	202.1K	229.0K	-11.8%	4,958.1K	5,780.5K	-14.2%

Average Pricing		CLX			DLX	
Category	CY AUR	PY AUR	Var	CY ASP	PY ASP	Var
HANDGUN	\$617	\$644	-4.2%	\$466	\$446	4.5%
RIFLE	\$811	\$824	-1.5%	\$570	\$530	7.5%
MSR	\$1,002	\$1,042	-3.8%	\$743	\$749	-0.8%
SHOTGUN	\$549	\$490	12.1%	\$472	\$438	7.8%
Total	\$682	\$702	-2.8%	\$508	\$485	4.7%

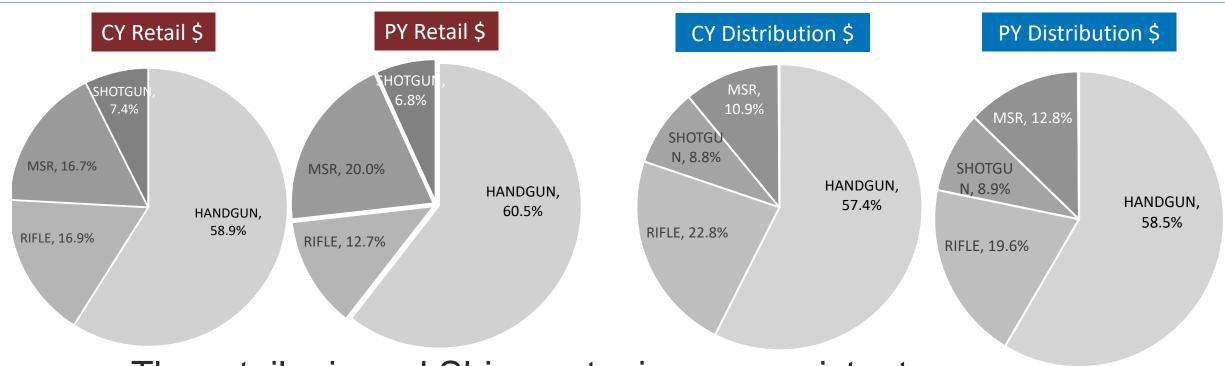
ASP=Average Ship price

- Firearm Retail Sales USD and Distribution Shipment amounts are following similar patterns
  - Rifles show the only positive YOY growth at retail and shipments AMT
  - Rifle ship quantity down YOY due to increased ASP
- Retail prices are down YOY except for Shotguns
- AVG ship prices are up YOY




AUR=Average Unit Retail

### **Firearms**



- The retail mix and Shipment mix are consistent
- Shotguns and Rifles are gaining share from MSR



### Handguns

Sales by Amount		CLX			DLX	
CATEGORY	CY AMT	PY AMT	VAR	CY SHIP AMT	PY SHIP AMT	VAR
HANDGUN	\$81.3M	\$97.3M	-16.5%	\$1449.5M	\$1644.5M	-11.9%
SEMIAUTOMATIC	\$67.6M	\$79.7M	-15.1%	\$1167.0M	\$1357.8M	-14.1%
REVOLVER	\$10.0M	\$10.0M	0.2%	\$239.8M	\$210.3M	14.0%
All Other	\$3.6M	\$7.6M	-52.2%	\$42.7M	\$76.3M	-44.1%

Sales by Quantity	Intity CLX DLX						
CATEGORY	CY Qty	PY Qty	VAR	CY SHIP Qty	PY SHIP Qty	VAR	
HANDGUN	131.7K	151.1K	-12.8%	3,107.2K	3,684.9K	-15.7%	
SEMIAUTOMATIC	112.7K	128.6K	-12.4%	2,548.7K	3,052.2K	-16.5%	
REVOLVER	15.2K	15.9K	-4.4%	477.4K	498.8K	-4.3%	
All Other	03.8K	06.6K	-42.4%	81.1K	133.9K	-39.4%	

Average Pricing		CLX		DLX				
CATEGORY	CY AUR PY AUR VAR		CY ASP	PY ASP	VAR			
HANDGUN	\$617	\$644	-4.2%	\$466	\$446	4.5%		
SEMIAUTOMATIC	\$600	\$620	-3.2%	\$458	\$445	2.9%		
REVOLVER	\$657	\$627	4.7%	\$502	\$422	19.1%		
All Other	\$954	\$1,149	-17.0%	\$526	\$570	-7.7%		

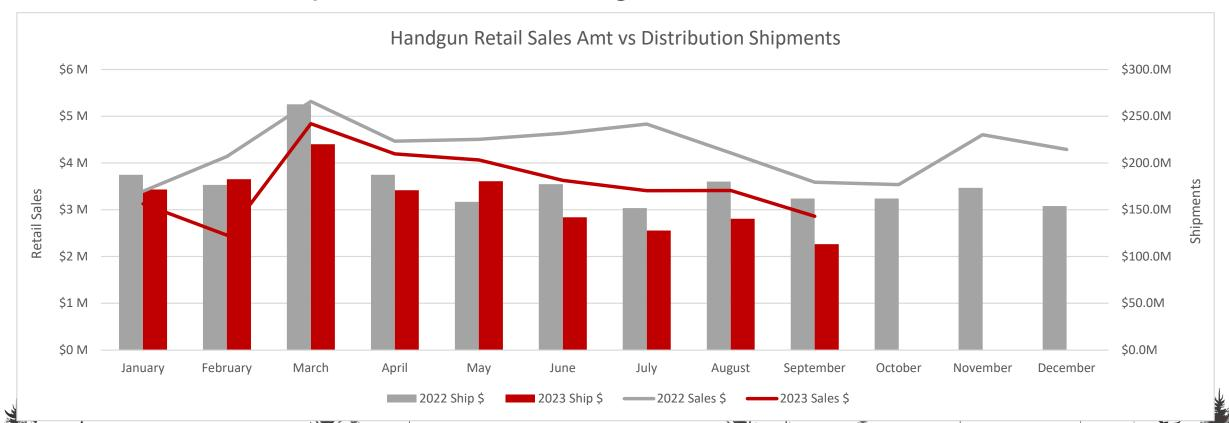
AUR=Average Unit Retail ASP=Avera

- Handgun retail sales and shipment in USD are down YOY
- Semiautomatic handguns, the largest segment, is driving the decline
- Revolver retail sales and distribution shipments USD are both up YOY
  - Revolver sales QTY and shipment QTY are down due to respective pricing
- Retail pricing is down excluding revolvers while AVG ship prices are up on both semiauto & revolver



### Handgun Trends

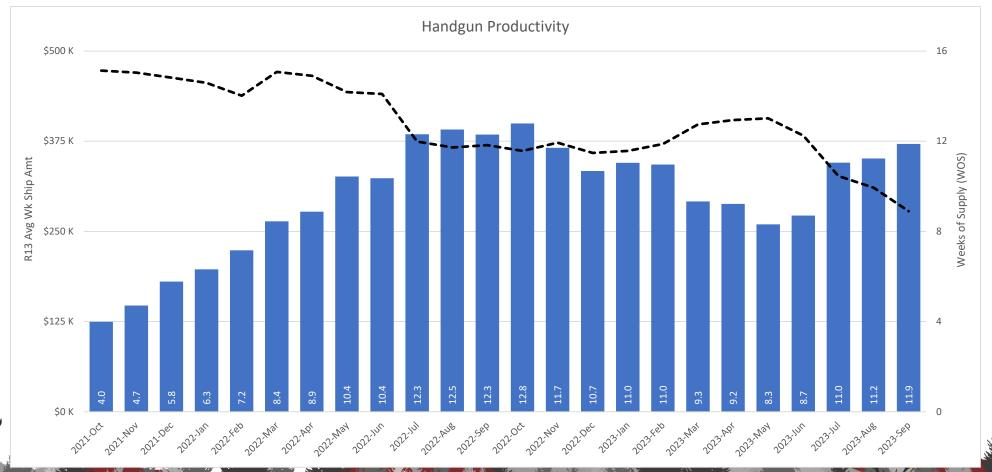
- Retail sales USD have been falling since the end of Q1
- Distribution shipments are mirroring this trend





### Handgun Distribution Weeks of Supply

- AVG Weekly Shipments have been declining since May 2023
- WOS are building





### Handgun Retail Brand Rank


Top Ser	niauto F	landgun Sales		Sales \$			Sales Qt	У		AUR		\$ Sł	nare	Unit 9	Share
CY	PY	Manufacturer	2023	2022	var	2023	2022	var	2023	2022	var	2023	2022	2023	2022
Rank	Rank														
1	1	SIG SAUER INC	\$13,809,186	\$17,192,375	-20%	18,180	23,220	-22%	\$760	\$740	3%	20%	22%	16%	18%
2	2	GLOCK	\$9,892,168	\$11,725,617	-16%	20,751	22,343	-7%	\$477	\$525	-9%	15%	15%	18%	17%
3	3	SMITH & WESSON	\$6,232,355	\$6,747,260	-8%	13,017	13,594	-4%	\$479	\$496	-4%	9%	8%	12%	11%
4	4	SPRINGFIELD ARMORY	\$5,065,287	\$5,843,022	-13%	7,714	9,353	-18%	\$657	\$625	5%	7%	7%	7%	7%
5	5	CZ-USA	\$4,287,600	\$5,417,293	-21%	5,515	5,632	-2%	\$777	\$962	-19%	6%	7%	5%	4%
6	8	HECKLER & KOCH USA	\$3,590,571	\$2,930,871	23%	3,478	3,181	9%	\$1,032	\$921	12%	5%	4%	3%	2%
8	7	RUGER	\$2,707,124	\$3,257,156	-17%	6,669	7,789	-14%	\$406	\$418	-3%	4%	4%	6%	6%
7	6	CENTURY INTERNATIONAL	\$2,664,342	\$4,757,161	-44%	4,698	6,904	-32%	\$567	\$689	-18%	4%	6%	4%	5%
9	10	FN AMERICA	\$2,538,567	\$2,306,377	10%	3,010	2,675	13%	\$843	\$862	-2%	4%	3%	3%	2%
10	12	KIMBER	\$2,375,138	\$1,912,397	24%	2,569	2,162	19%	\$925	\$885	5%	4%	2%	2%	2%
12	13	WALTHER ARMS INC	\$1,914,174	\$1,856,019	3%	3,138	3,097	1%	\$610	\$599	2%	3%	2%	3%	2%
13	11	BERETTA USA	\$1,799,357	\$2,048,792	-12%	3,044	3,800	-20%	\$591	\$539	10%	3%	3%	3%	3%
11	9	TAURUS	\$1,674,090	\$2,400,395	-30%	5,831	8,327	-30%	\$287	\$288	0%	2%	3%	5%	6%
15	14	SHADOW SYSTEMS	\$1,162,358	\$1,568,582	-26%	1,410	1,898	-26%	\$824	\$826	0%	2%	2%	1%	1%
14	15	KAHR ARMS	\$1,112,917	\$1,136,645	-2%	769	865	-11%	\$1,447	\$1,314	10%	2%	1%	1%	1%
16	16	SDS	\$993,719	\$523,257	90%	2,331	1,282	82%	\$426	\$408	4%	1%	1%	2%	1%



### Handgun Retail UPC Rank

#### **Semiautomatic Handguns**

CY Rank	PY Rank	UPC	Manufacturer	Description	Sales	Quantity	Average of Price
1	3	798681669981	SIG SAUER INC	P365 Macro X-Series 17rd Compensator 3.1in Black X-Ray Sght	\$1,468,714	1,849	\$795
2	7	764503046629	GLOCK	Glock PX4350201FRMOS G43X Semi Auto Pistol, 9MM, 3.41" BBL, Sub Compact Slide, MOS, Fixed Sight, Front Rail, 10 rd	\$983,164	1,955	\$503
3	171	642230261815	HECKLER & KOCH USA	SP5K-PDW, 9mm, two 30rd magazines	\$656,814	214	\$3,075
4	12	642230259829	HECKLER & KOCH USA	SP5, 9mm, two 30rd magazines	\$643,387	226	\$2,849
5	31	764503030826	GLOCK	Glock PA195S203MOS G19 Gen5 MOS Semi-Auto Pistol 9MM Fixed Sights 4.02" BBL 17+1 rd Front Serrations	\$536,160	855	\$627
6	1	764503037894	GLOCK	GLOCK 43X 9MM FIXED 2-10RD BLACK PISTOL PX4350201	\$469,287	1,034	\$454
7	2	764503037252	GLOCK	Glock PA195S203 G19 Gen5 Semi Auto Pistol, 9MM, 4.02" BBL, 15+1, Front Serr, Fixed Sights	\$463,602	853	\$544
8		798681681686	SIG SAUER INC	SIG 3365XCA9TACOPS P365 9MM XMCRO XR3 3.7 17R BLK	\$417,432	549	\$761
9	70	706397964467	SPRINGFIELD ARMORY	Springfield PH9117AOS Prodigy 1911 Semi Auto Pistol, 9MM, 4.25" BBL Black Cerakote, Optics Ready, 1-17rd, 1-20 rd	\$406,820	306	\$1,329
10		798681679973	SIG SAUER INC	SIG 365XL9ROSEMS P365 9MM ROSE XRAY 3	\$395,551	430	\$920
11	5	764503026911	GLOCK	Glock PX1950703 G19X Semi Auto Pistol 9MM 4" on G17 Frame Coyote 2-19rd and 1-17rd Night Sights	\$344,182	578	\$596
12	87	706397964474	SPRINGFIELD ARMORY	Springfield PH9119AOS Prodigy 1911 Semi Auto Pistol, 9MM, 5" BBL Black Cerakote, Optics Ready, 1-17rd, 1-20 rd	\$337,642	274	\$1,239
13	6	798681607556	SIG SAUER INC	Sig Sauer 320CA-9-M18-MS P320 Semi-Auto Pistol, 9MM, 3.9" Bbl M18, Coyote, Striker, Siglite W/DP Plate, Poly Grip, Rail, (1) 17RD (2) 21RD Mag	\$298,171	460	\$648
14	23	706397962197	SPRINGFIELD ARMORY	SPG HCP9379BOSPGU22 9M HELLCAT (144449) GEARUP	\$286,654	502	\$571
15	47	764503046636	GLOCK	Glock PA4850201FRMOS G48 Semi Auto Pistol, 9MM, 4.17" BBL, Compact Slide, MOS, Fixed Sight, Front Rail, 10 rd	\$273,397	547	\$500
16		764503053597	GLOCK	GLOCK 47 GEN5 MOS 9MM4.49" 3 17RD	\$270,542	431	\$627





Sales by Amount		CLX			DLX	
CATEGORY	CY AMT	CY AMT PY AMT		CY SHIP AMT	PY SHIP AMT	VAR
MSR	\$23.1M	\$32.1M	-28.2%	\$274.0M	\$358.6M	-23.6%
MSR (AR)	\$19.9M	\$27.2M	-26.9%	\$237.7M	\$300.7M	-20.9%
MSR (AK)	\$2.5M	\$4.6M	-46.0%	\$33.5M	\$56.1M	-40.3%
ALL OTHER	\$0.7M	\$0.3M	109.9%	\$2.8M	\$1.8M	53.8%

Sales by Quantity		CLX			DLX			
CATEGORY	CY Qty	PY Qty	VAR	CY SHIP Qty	PY SHIP Qty	VAR		
MSR	23.0K	30.8K	-25.3%	369.0K	479.0K	-23.0%		
MSR (AR)	18.4K	25.1K	-26.5%	317.9K	399.9K	-20.5%		
MSR (AK)	2.4K	4.6K	-47.4%	40.8K	71.5K	-42.9%		
ALL OTHER	2.2K	1.2K	81.7%	10.2K	07.5K	35.6%		

Average Pricing		CLX		DLX				
CATEGORY	CY AUR	PY AUR	VAR	CY ASP	PY ASP	VAR		
MSR	\$1,002	\$1,042	-3.8%	\$743	\$749	-0.8%		
MSR (AR)	\$1,079	\$1,085	-0.5%	\$748	\$752	-0.5%		
MSR (AK)	\$1,037	\$1,009	2.7%	\$819	\$784	4.5%		
ALL OTHER	\$326	\$282	15.5%	\$273	\$241	13.4%		

- MSR retail sales continue to fall
- Retailer "Buy Back" is down comparably
- Average retail price is down like AVG ship pricing

AUR=Average Unit Retail

ASP=Average Ship price



### MSR Trends

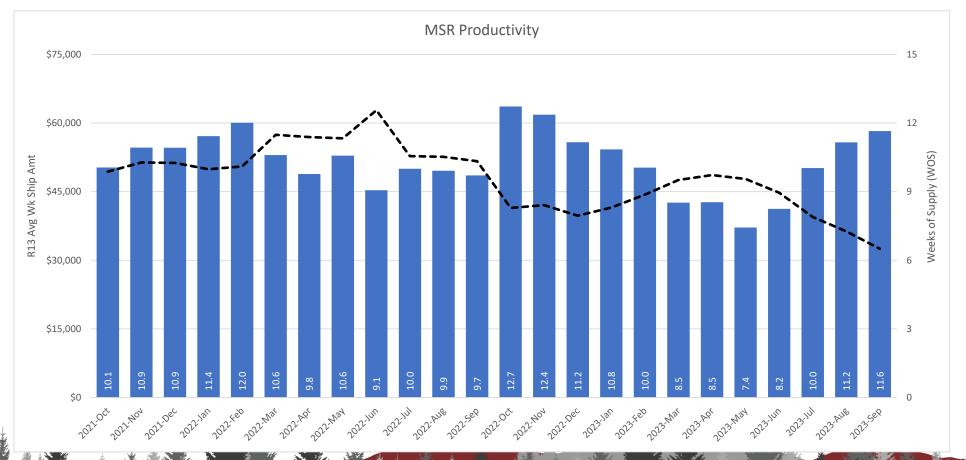
- Retail sales dollars declining April through September
- Shipments mirror sales trend





### MSR Distribution Weeks of Supply

- AVG Weekly Shipments have been declining since Q2 2022
- WOS are building July-September 2023





### MSR Retail Brand Rank

				Sales \$		S	ales Qt	y		AUR		\$ SI	nare	Unit	Share
CY	PY	Manufacturer	2023	2022	var	2023	2022	var	2023	2022	var	2023	2022	2023	2022
Rank	Rank	ivialiulactulei	2023	2022	vai	2023	2022	vai	2023	2022	vai	2023	2022	2023	2022
1	1	DANIEL DEFENSE INC	\$2,886,702	\$3,951,503	-27%	1,516	2,129	-29%	\$1,904	\$1,856	3%	13%	12%	7%	7%
2	3	FN AMERICA	\$2,253,272	\$2,648,621	-15%	585	794	-26%	\$3,852	\$3,336	15%	10%	8%	3%	3%
3	2	SIG SAUER INC	\$1,842,796	\$3,459,432	-47%	1,126	2,244	-50%	\$1,637	\$1,542	6%	8%	11%	5%	7%
4	4	SMITH & WESSON	\$1,497,251	\$2,441,722	-39%	2,339	3,750	-38%	\$640	\$651	-2%	6%	8%	10%	12%
5	10	RUGER	\$1,349,608	\$1,073,579	26%	1,481	1,365	8%	\$911	\$787	16%	6%	3%	6%	4%
6	5	RADICAL FIREARMS LLC	\$1,325,785	\$1,920,213	-31%	2,936	4,042	-27%	\$452	\$475	-5%	6%	6%	13%	13%
7	6	ZASTAVA	\$983,121	\$1,799,143	-45%	879	1,772	-50%	\$1,118	\$1,015	10%	4%	6%	4%	6%
8	8	BARRETT FIREARMS	\$981,912	\$1,271,794	-23%	100	154	-35%	\$9,819	\$8,258	19%	4%	4%	0%	0%
9	9	SPRINGFIELD ARMORY	\$901,849	\$1,246,915	-28%	868	1,225	-29%	\$1,039	\$1,018	2%	4%	4%	4%	4%
10	7	CZ-USA	\$769,270	\$1,395,731	-45%	644	1,126	-43%	\$1,195	\$1,240	-4%	3%	4%	3%	4%
11	16	HECKLER & KOCH USA	\$751,990	\$622,778	21%	766	514	49%	\$982	\$1,212	-19%	3%	2%	3%	2%
12	14	DIAMOND BACK FIREARMS LLC	\$615,440	\$697,881	-12%	828	891	-7%	\$743	\$783	-5%	3%	2%	4%	3%
13	12	IWI - ISRAEL WEAPON INDUSTRIES	\$523,635	\$847,360	-38%	474	830	-43%	\$1,105	\$1,021	8%	2%	3%	2%	3%
14	11	CENTURY INTERNATIONAL ARMS	\$484,510	\$1,013,996	-52%	596	1,202	-50%	\$813	\$844	-4%	2%	3%	3%	4%
15	13	LWRC	\$470,522	\$727,980	-35%	242	402	-40%	\$1,944	\$1,811	7%	2%	2%	1%	1%
16	23	STAG ARMS	\$399,044	\$247,112	61%	376	243	55%	\$1,061	\$1,017	4%	2%	1%	2%	1%
17	26	QLLC	\$269,426	\$154,805	74%	138	54	156%	\$1,952	\$2,867	-32%	1%	0%	1%	0%
18	18	AMERICAN TACTICAL IMPORTS	\$257,131	\$457,875	-44%	885	1,281	-31%	\$291	\$357	-19%	1%	1%	4%	4%
19	17	KALASHNIKOV USA	\$243,058	\$538,128	-55%	221	517	-57%	\$1,100	\$1,041	6%	1%	2%	1%	2%
20	24	DEL-TON INC	\$237,832	\$189,247	26%	446	332	34%	\$533	\$570	-6%	1%	1%	2%	1%



### MSR Retail UPC Rank

MSR (AR)

A) ACIVI	in)						
CY Rank	PY RanK	UPC	Manufacturer	Description	Sales	Quantity	Average of Price
1	237	798681660872	SIG SAUER INC	SIG RMCX-556N-16B-LT 5.56 NAT 16 30RD COY AND	\$668,091	267	\$2,502
2	106	736676056101	RUGER	Ruger 5610 SFAR Semi-Auto Rifle 308 Win, 16.1" Bbl, Anodized Magpul Stock, M-LOK, MOE, 20+1 Rnd	\$512,340	499	\$1,027
3	4	816903022823	RADICAL FIREARMS LLC	RAD AR15 556 16"/15" RPR 30RD BLK	\$405,384	882	\$462
4	1	815604018456	DANIEL DEFENSE INC	DDM4 V7 5.56 16"	\$397,406	253	\$1,572
5	9	845737013578	FN AMERICA	FN 98541-2 SCAR 17S NRCH Semi-Auto Rifle, 308 Win, 16.25" Bbl, FDE Adj. Sights, 20+1 Rnd	\$364,327	101	\$3,607
6	21	816715010025	BARRETT FIREARMS	82A1 50BMG BLK 29"" 10+1 / FLUTED BARREL	\$317,380	35	\$9,068
7	154	736676056118	RUGER	Ruger 5611 SFAR Semi-Auto Rifle 308 Win, 20" Bbl, Anodized, Magpul Stock, M-LOK, MOE, 20+1 Rnd	\$273,515	266	\$1,029
8	470	022188892659	SMITH & WESSON	SWL M&P15SPTII 13712 OPTIC COMBO (12936) TOOL KIT	\$258,342	350	\$738
9	2	814034026420	RADICAL FIREARMS LLC	RF FR16-5.56SOC-15RPR-MFT 5.56 RFL MLOK 16"	\$252,736	534	\$488
10	48	845737015107	FN AMERICA	FN 46-100172 M249S Semi-Auto Rifle 5.56 Nato, 18.5" Bbl, FDE, Para Stock, MIL-STD 1913 Rail, Heat Shield, Carry Handle, 30+1 Rnd	\$245,627	25	\$10,013
11	13	798681597765	SIG SAUER INC	SIG M400 TREAD RFL 5.56 30R B	\$236,729	278	\$852
12	17	642230262553	HECKLER & KOCH USA	MR556, 5.56mm, Optics ready, medium contour barrel, one 30rd magazine	\$226,623	80	\$2,828
13	68	642230262584	HECKLER & KOCH USA	MR762, 7.62mm, Optics ready, medium contour barrel, one 20rd magazine	\$220,806	58	\$3,807
14	10	845737013653	FN AMERICA	FN 98561-2 SCAR 17S NRCH Semi-Auto Rifle, 308 Win, 16.25" Bbl, Black Adj. Sights, 20+1 Rnd	\$206,521	60	\$3,443
15	40	098289019462	CZ-USA	M4 Carbine, 5.56, 16.1"" Black 1/30	\$205,861	168	\$1,222
16	5	022188868104	SMITH & WESSON	Smith & Wesson 10202 M&P 15 Sport II Semi-auto Rifle 5.56 NATO 30+1Rd 16" BBL Adj A2 Post Magpul MBUS Rear	\$194,465	284	\$684
17	11	818004021392	IWI - ISRAEL WEAPON INDUSTRIES	Z-15 5.56 16in 30Rd BK	\$191,447	243	\$789
18	26	845737015084	FN AMERICA	FN 46-100171 M249S Semi-Auto Rifle 5.56 Nato, 18.5" Bbl, Black, Para Stock, MIL-STD 1913 Rail, Heat Shield, Carry Handle, 30+1 Rnd	\$186,550	19	\$9,858
19	67	810021510064	BARRETT FIREARMS	BARR 18059 M107A1 50BMG 29IN FLUTED BLK CERAKOTE	\$185,540	15	\$12,369
20	8	845737015077	FN AMERICA	FN 46-100169 M249S Semi-Auto Rifle 5.56 Nato, 18.5" Bbl, Black, Std Stock, MIL-STD 1913 Rail, Heat Shield, Carry Handle, 30+1 Rnd	\$182,404	19	\$9,583
21	12	815604015547	DANIEL DEFENSE INC	M4A1 5.56 14.5" FDE	\$180,274	96	\$1,878
22	30	815604015738	DANIEL DEFENSE INC	M4A1 5.56 14.5" Milspec+	\$161,773	79	\$2,048
23	71	818773021203	DANIEL DEFENSE INC	DD5 V3 7.62 16" MLOK	\$158,169	71	\$2,234
24	6	798681622207	SIG SAUER INC	Sig Sauer R716I-16B-TRD 716I Semi-Auto Rifle, 7.62X51 NATO, 16" bbl, Tread, Black, Tele Stock, AL Mlok HG, 20+1 Rnd	\$156,888	108	\$1,453
25	1005	798681666249	SIG SAUER INC	SIG R716I16BTRDSBSE SIG716I 7.62 TREAD COYOTE 15R	\$148,396	84	\$1,767
26	81	845737015091	FN AMERICA	FN 46-100170 M249S Semi-Auto Rifle 5.56 Nato, 18.5" Bbl, FDE, Std Stock, MIL-STD 1913 Rail, Heat Shield, Carry Handle, 30+1 Rnd	\$144,827	15	\$9,645
27	20		BARRETT FIREARMS	BRT 82A1 29"/50BMG TAN	\$140,950	16	\$8,809
28		798681660889	SIG SAUER INC	SIG RMCX-762R-16B-LT 7.62X39 16 28RD COY AND	\$140,946	53	\$2,659
29	57	706397926304	SPRINGFIELD ARMORY	SPR SAINT VICTOR 308WIN20RD 16" BLK	\$140,786	111	\$1,268
30			SMITH & WESSON	S&W M&P22 13433 MAGNUM 22WMR 4.35 30R OR TS BLK	\$130,264	227	\$575
198	N. 1/2 W.	The same of the same of					3 30



### **RIFLES**

Sales by Amount		CLX			DLX	
CATEGORY	CY AMT	PY AMT	VAR	CY SHIP AMT	PY SHIP AMT	VAR
Rifle	\$23.3M	\$20.4M	14.4%	\$574.5M	\$551.9M	4.1%
BOLT ACTION	\$7.8M	\$7.1M	9.6%	\$241.4M	\$244.0M	-1.1%
SEMIAUTOMATIC	\$4.2M	\$5.1M	-18.0%	\$94.5M	\$108.0M	-12.4%
LEVER ACTION	\$6.3M	\$4.0M	56.9%	\$160.4M	\$114.8M	39.8%
All Other	\$5.1M	\$4.2M	21.0%	\$78.1M	\$85.2M	-8.3%

Sales by Quantity		CLX			DLX	
CATEGORY	CY Qty	PY Qty	VAR	CY SHIP Qty	PY SHIP Qty	VAR
Rifle	28.7K	24.7K	16.1%	1,008.7K	1,042.2K	-3.2%
BOLT ACTION	09.8K	08.9K	10.9%	406.6K	423.7K	-4.0%
SEMIAUTOMATIC	05.9K	05.9K	-0.4%	209.8K	258.4K	-18.8%
LEVER ACTION	06.7K	04.8K	39.8%	246.0K	193.9K	26.9%
All Other	06.3K	05.2K	22.0%	146.4K	166.2K	-11.9%

Average Pricing		CLX			DLX	
CATEGORY	CY AUR	PY AUR	VAR	CY ASP	PY ASP	VAR
Rifle	\$811	\$824	-1.5%	\$570	\$530	7.5%
BOLT ACTION	\$789	\$799	-1.2%	\$594	\$576	3.1%
SEMIAUTOMATIC	\$706	\$857	-17.6%	\$451	\$418	7.9%
LEVER ACTION	\$935	\$833	12.3%	\$652	\$592	10.2%
All Other	\$814	\$820	-0.8%	\$ <b>5</b> 33	\$512	4.1%

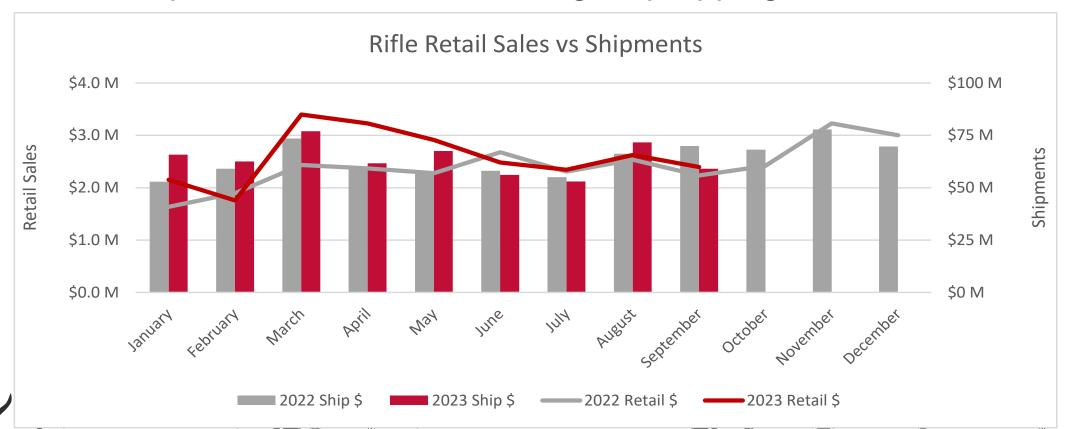
AUR Average Unit Retail

- Rifles are the only category with positive performance in both retail and distribution
- Semiautomatic is the only segment down YOY
- Lever action shows significant growth at retail and distribution
- AUR prices are down (except Lever) while all average ship prices are up YOY



### RIFLE Trends

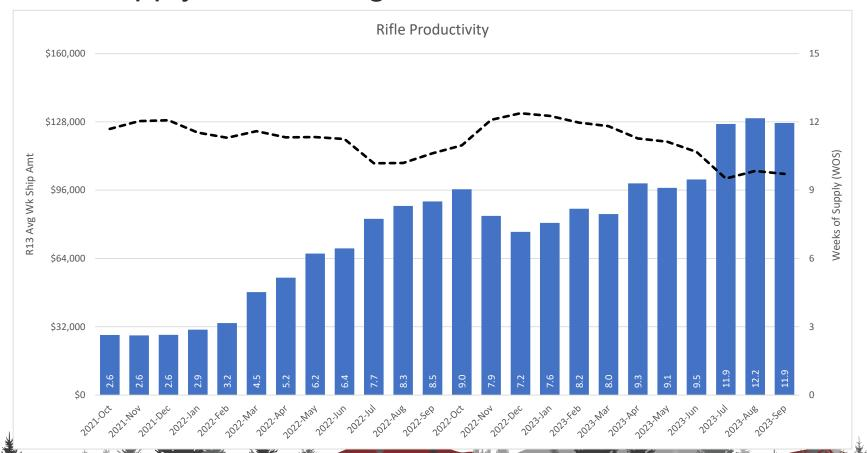
- Rifle retail sales trends flat through Q3.
- Rifle shipmentrs increased into August prepping for Fall





### RIFLE Distribution Weeks of Supply

- Average Weekly Shipments flat Q3 2023
- Weeks of Supply are building





### RIFLE Retail Brand Rank

Top 90%	% Bolt A	ction		Sales \$			Sales Q	ty		AUR		\$ Sł	nare	Unit :	Share
CY	PY	Manufacturer	2023	2022	var	2023	2022	var	2023	2022	var	2023	2022	2023	2022
Rank	Rank	Manufacturei	2023	2022	Vai	2023	2022	Vai	2023	2022	Vai	2023	2022	2023	2022
1	1	RUGER	\$1,730,044	\$1,392,060	24%	3,094	2,250	38%	\$557	\$608	-8%	24%	20%	25%	24%
2	2	SAVAGE ARMS	\$1,139,766	\$1,130,116	1%	2,065	2,074	0%	\$515	\$539	-4%	16%	17%	17%	23%
3	3	CHRISTENSEN ARMS	\$563,128	\$793,944	-29%	314	541	-42%	\$924	\$904	2%	8%	8%	5%	7%
4	4	BERGARA	\$556,400	\$623,687	-11%	583	675	-14%	\$1,802	\$1,419	27%	7%	11%	2%	6%
5	5	SIG SAUER INC	\$371,151	\$522,879	-29%	220	327	-33%	\$97	\$250	-61%	5%	5%	27%	14%
6	6	CZ-USA	\$317,164	\$343,425	-8%	575	674	-15%	\$1,646	\$1,565	5%	5%	8%	2%	4%
7	7	BERETTA USA	\$304,154	\$262,852	16%	336	269	25%	\$741	\$713	4%	4%	3%	3%	3%
8	9	SAKO-TIKKA	\$272,571	\$163,880	66%	250	160	56%	\$895	\$977	-8%	4%	4%	2%	3%
9	13	BARRETT FIREARMS	\$261,065	\$140,446	86%	35	22	59%	\$1,061	\$1,014	5%	3%	2%	2%	2%
10	10	BROWNING	\$257,616	\$161,583	59%	232	160	45%	\$1,056	\$1,000	6%	3%	2%	2%	2%
11	8	REMINGTON ARMS INC	\$242,876	\$193,093	26%	325	278	17%	\$1,020	\$1,007	1%	3%	2%	2%	2%
12	14	SPRINGFIELD ARMORY	\$185,961	\$118,580	57%	97	56	73%	\$6,374	\$7,006	-9%	3%	2%	0%	0%
13	11	WEATHERBY INC	\$180,023	\$152,340	18%	178	160	11%	\$2,069	\$2,035	2%	3%	1%	1%	1%
14	12	MOSSBERG	\$170,120	\$144,517	18%	345	305	13%	\$842	\$773	9%	2%	2%	2%	1%
15	15	PROOF RESEARCH	\$145,903	\$117,495	24%	47	38	24%	\$463	\$486	-5%	2%	2%	2%	3%

Top 95%	% Lever	Action	Sales \$			Sales Q	ty		AUR		\$ Share		Unit Share		
CY	PY	Manufacturer	2023	2022	var	2023	2022	var	2023	2022	var	2023	2022	2023	2022
Rank	Rank	Wallaracturer	2023	2022	vai	2023	2022	Vai	2025	2022	vai	2025	2022	2025	2022
1	1	HENRY REPEATING ARMS	\$3,763,050	\$2,755,486	37%	4,414	3,616	22%	\$815	\$761	7%	62%	72%	67%	77%
2	2	MARLIN FIREARMS COMPANY	\$1,285,061	\$599,064	115%	872	408	114%	\$1,459	\$1,466	0%	20%	12%	12%	6%
3	3	TAURUS	\$573,878	\$283,368	103%	909	476	91%	\$619	\$580	7%	10%	7%	14%	10%
4	4	WINCHESTER	\$311,731	\$169,548	84%	211	113	87%	\$1,459	\$1,558	-6%	3%	4%	2%	2%



### RIFLE Retail UPC Rank

#### **Bolt Action Rifles**

Bolt Act	LIOII KIII	es					
CY Rank	PY RanK	UPC	Manufacturer	Description	Sales	Quantity	Average of Price
1	9	736676269686	RUGER	rifle bolt-action ranch	\$166,321	342	\$486
2	27	736676169764	RUGER	rifle bolt-action ranch	\$93,766	188	\$499
3	5	736676180806	RUGER	rifle bolt-action	\$92,036	50	\$1,841
4	1	798681625789	SIG SAUER INC	SIG CROSS 308WIN 16"MLOK 5RD	\$84,781	55	\$1,541
5	13	736676269655	RUGER	rifle bolt-action ranch	\$84,290	172	\$490
6	2	798681625819	SIG SAUER INC	SIG CROSS 6.5CREED 18"MLOK 5RD	\$82,797	54	\$1,550
7	15	866955000317	QLLC	THE FIX 308WIN BL/BLK 16"" / FIX-308-16IN-BLU	\$68,191	22	\$3,100
8	6	736676180288	RUGER	rifle bolt-action	\$56,527	40	\$1,415
9	11	798681630295	SIG SAUER INC	SIG CROSS 6.5CREED 18"5RD FIRST LITE CIPHER	\$50,799	28	\$1,814
10	421	798681664412	SIG SAUER INC	SIG CROSS6524BBRO 6.5 CM 24" BRO EDITION	\$49,775	28	\$1,778
11	8	798681630288	SIG SAUER INC	SIG CROSS 308WIN 16"5RD FIRST LITE CIPHER	\$48,719	29	\$1,680
12		810021510989	BARRETT FIREARMS	MK22 KIT 300NOR COYOTE 10+1	\$48,269	3	\$16,090
13	21	736676069743	RUGER	rifle bolt-action predator	\$45,762	107	\$427
14	109	810021510446	BARRETT FIREARMS	BRT MRAD BA 338 LAPUA 26B 10RD	\$45,117	7	\$6,445
15	3	736676180295	RUGER	rifle bolt-action	\$44,755	33	\$1,356
16		850035705308	QLLC	Q MINIFIX-556-16IN-GRAY MINI FIX 5.56 16 GRY	\$41,727	15	\$2,782
17	16	736676084005	RUGER	rifle bolt-action	\$40,550	86	\$472
18	402	706397939571	SPRINGFIELD ARMORY	SPG BAW92465PRCCFGA MD 2020 WYPNT 6.5PRC AD/CF EV	\$38,835	17	\$2,284
19	49	810021510453	BARRETT FIREARMS	BRT MRAD BA 338 LAPUA 26FDE 10	\$37,516	7	\$5,359
20	50	806703023458	CZ-USA	CZ 457 VARMINT MTR 22LR	\$36,510	50	\$731
21	31	736676084029	RUGER	RUGER PRECISION RIMFIRE .17HMR 18" THREADED BBL MATTE 15-SHOT	\$34,970	72	\$486
22	149	736676084012	RUGER	rifle bolt-action	\$31,480	68	\$463
23	17	806703023595	CZ-USA	CZ 457 PRO VARMINT 22 LR SR 5	\$31,425	51	\$616
24	906	736676180844	RUGER	PRECISION RIFLE 6.5 CREEDMOOR 26" BBL (2) 10 ROUND MAG BLACK	\$29,695	17	\$1,747
25	4	736676180813	RUGER	rifle bolt-action	\$29,413	16	\$1,838
26	42	736676180837	RUGER	RUG PRECISION RIFLE MAG300PRC 26" HVY TUNED MB	\$28,542	16	\$1,784
27	18	816715010223	BARRETT FIREARMS	M95 50BMG BLACK 29"" 5+1 BIPOD / FLUTED BARREL	\$27,646	4	\$6,912
28	40	000000000001	CZ-USA	n*CZ Brno 22LR Training Rifle	\$24,951	110	\$243
29	113	806703023403	CZ-USA	CZ 457 VARMINT 22 LR	\$24,667	43	\$573
30		843068135433	PROOF RESEARCH	PROOF 135433 ELEVATION 7PRC 24 8TW 5/8-24 TFDE	\$24,044	7	\$3,435



### Lever Action Rifles – Retail vs. Distribution

Lever Action Rifles Retail sales vs. Retail Buy Back YTS Sep 2023

113 Sep 2023		(-1 . 1	_			
	Sales,	Ship \$	Ra	ank	% T	otal
Caliber	CLX	DLX	CLX	DLX	CLX	DLX
45-70 GOVT	\$2,326,068	\$30,764,111	1	2	25.9%	19.2%
357 MAG	\$1,401,800	\$19,159,475	2	3	15.6%	11.9%
22 LR	\$1,188,284	\$35,197,824	3	1	13.2%	21.9%
44 REM MAG	\$1,060,075	\$17,175,810	4	4	11.8%	10.7%
30-30 WIN	\$764,982	\$14,679,718	5	5	8.5%	9.2%
45 LC	\$641,269	\$13,223,149	6	6	7.1%	8.2%
22 WMR	\$372,085	\$10,376,089	7	7	4.1%	6.5%
38 SPL	\$194,601	\$1,721,990	8	11	2.2%	1.1%
44-40 WIN	\$163,918	\$1,990,322	9	10	1.8%	1.2%
17 HMR	\$133,319	\$3,670,017	10	8	1.5%	2.3%

- Top 10 Calibers are +90% of Retail & Distribution
- The top 10 skus are the same across the board but sales patterns vary
- Stronger buy back in rimfire calibers

Top 10 of 35 UPCs



### **SHOTGUNS**

Sales by Amount		CLX			DLX	
CATEGORY	CY AMT	PY AMT	VAR	CT SHIP	РТЗПР	VAR
Shotgun	\$10.2M	\$10.9M	-6.6%	\$223.2M	\$251.3M	-11.2%
SEMIAUTOMATIC	\$5.0M	\$5.3M	-3.8%	\$87.7M	\$102.1M	-14.1%
PUMP ACTION	\$3.3M	\$4.1M	-18.9%	\$74.8M	\$86.7M	-13.7%
OVER/UNDER	\$1.1M	\$0.9M	22.5%	\$37.4M	\$38.3M	-2.2%
All Other	\$0.7M	\$0.7M	7.9%	\$23.3M	\$24.2M	-4.0%

Sales by Quantity		CLX			DLX				
CATEGORY	CY QTY	PY QTY	VAR	CY SHIP QTY	PY SHIP QTY	VAR			
Shotgun	18.6K	22.3K	-16.7%	473.2K	574.4K	-17.6%			
SEMIAUTOMATIC	7.7K	7.6K	2.4%	155.3K	191.2K	-18.8%			
PUMP ACTION	8.4K	12.5K	-33.3%	211.7K	251.9K	-16.0%			
OVER/UNDER	1.0K	0.9K	6.9%	45.6K	53.3K	-14.4%			
All Other	1.5K	1.3K	14.8%	60.5K	78.0K	-22.4%			

Average Pricing		CLX			DLX	
CATEGORY	CY AUR	PY AUR	VAR	CY ASP	PY ASP	VAR
Shotgun	\$549	\$490	12.1%	\$472	\$438	7.8%
SEMIAUTOMATIC	\$653	\$695	-6.1%	\$565	\$534	5.7%
PUMP ACTION	\$399	\$328	21.6%	\$353	\$344	2.7%
OVER/UNDER	\$1,073	\$936	14.7%	\$820	\$718	14.2%
All Other	\$495	\$526	-5.9%	\$384	\$311	23.6%

- Inventory shipping back to retail at slower rate than retail sales
- Retailers are marking down select semiautomatic shotguns to reduce inventories
- Average retail pricing up in all segments except semiautomatic
- Average ship prices up in all segments

ASP=Average Ship price



AUR=Average Unit Retail

### SHOTGUNS - TACTICAL vs FIELD

Sales by Amount		CLX			DLX	
CATEGORY	CY AMT	PY AMT	VAR	CY SHIP	PY SHIP	VAR
CATEGORI	CTAIVIT	PTAIVIT	VAN	AMT	AMT	VAR
<b>SEMIAUTOMATIC</b>	\$5.0M	\$5.3M	-3.8%	\$87.7M	\$102.1M	-14.1%
TACTICAL	\$2.7M	\$3.2M	-15.4%	\$33.0M	\$39.4M	-16.1%
FIELD GUN	\$2.4M	\$2.1M	14.0%	\$54.6M	\$62.7M	-12.9%
PUMP ACTION	\$3.3M	\$4.1M	-18.9%	\$74.8M	\$86.7M	-13.7%
TACTICAL	\$2.7M	\$3.4M	-21.2%	\$49.6M	\$61.4M	-19.1%
FIELD GUN	\$0.6M	\$0.7M	-7.4%	\$25.2M	\$25.3M	-0.4%

Sales by Quantity		CLX		DLX				
CATEGORY	CY QTY	PY QTY	VAR	CY SHIP QTY	PY SHIP QTY	VAR		
SEMIAUTOMATIC	7.7K	7.6K	2.4%	155.3K	191.2K	-18.8%		
TACTICAL	4.7K	5.3K	-10.8%	73.7K	85.2K	-13.5%		
FIELD GUN	3.0K	2.3K	33.0%	81.6K	106.0K	-23.0%		
PUMP ACTION	8.4K	12.5K	-33.3%	211.7K	251.9K	-16.0%		
TACTICAL	6.5K	10.3K	-36.5%	130.3K	169.0K	-22.9%		
FIELD GUN	1.8K	2.2K	-18.7%	81.4K	82.9K	-1.8%		

Average Pricing		CLX		DLX				
CATEGORY	CY AUR	PY AUR	VAR	CY ASP	PY ASP	VAR		
SEMIAUTOMATIC	\$653	\$695	-6.1%	\$565	\$534	5.7%		
TACTICAL	\$571	\$602	-5.2%	\$449	\$462	-2.9%		
FIELD GUN	\$780	\$911	-14.3%	\$669	\$592	13.1%		
PUMP ACTION	\$399	\$328	21.6%	\$353	\$344	2.7%		
TACTICAL	\$414	\$334	24.1%	,\$381	\$363	4.9%		
FIELD GUN	\$345	\$303	13.9%	\$309	\$305	1.4%		

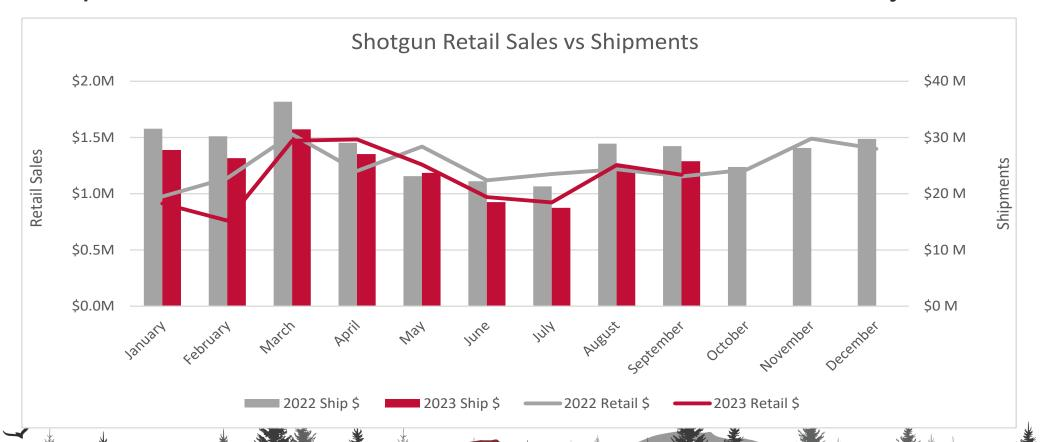
- Field guns are taking a larger share of the mix for both semiauto and pump action YoY
- Semiautomatic AUR are down while ASPs are up
- Pump action AUR & ASP are both up YoY

		CLX	DLX					
CATEGORY	CY AMT	PY AMT	CY Ship AMT	PY Ship AMT				
<b>SEMIAUTOMATIC</b>	49.5%	48.0%	39.3%	40.6%				
TACTICAL	53.3%	60.6%	37.7%	38.6%				
FIELD GUN	46.7%	39.4%	62.3%	61.4%				
PUMP ACTION	32.6%	37.6%	33.5%	34.5%				
TACTICAL	81.0%	83.4%	66.3%	70.8%				
FIELD GUN	19.0%	16.6%	33.7%	29.2%				



### SHOTGUN Trends

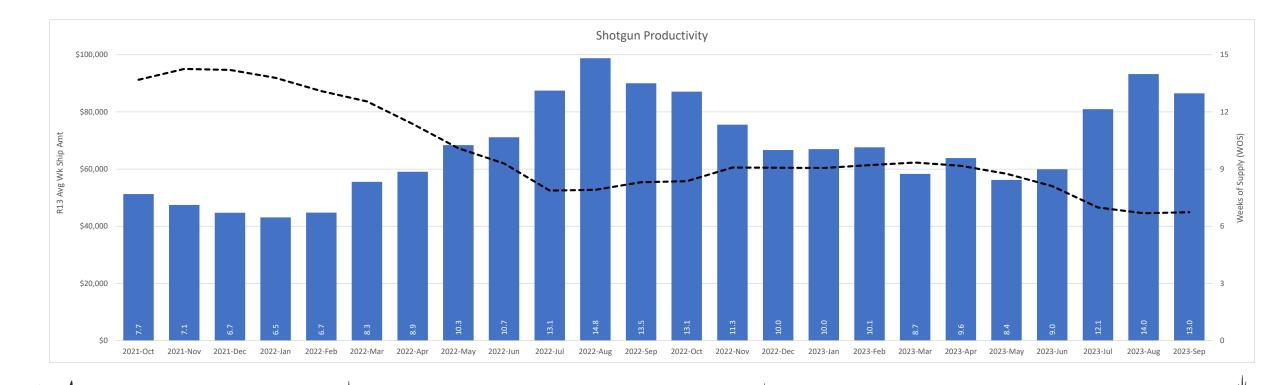
- Retail sales mirrored Aug & Sept 2022
- Shipments are down while retailers clear select inventory





### SHOTGUN Distribution Weeks of Supply

- Average Weekly Shipments have been relatively flat since May 2022
- Weeks of Supply are building into Fall 2023





### SHOTGUN Retail Brand Rank

			Sales \$			Sales Qty			AUR			\$ Share		Unit Share	
CY Rank	PY Rank	Manufacturer	2023	2022	var	2023	2022	var	2023	2022	var	2023	2022	2023	2022
1	1	MOSSBERG	\$2,299,873	\$2,419,896	-5%	4,353	4,898	-11%	\$528	\$494	7%	23%	22%	23%	22%
2	3	BERETTA USA	\$1,458,744	\$967,537	51%	1,070	705	52%	\$1,363	\$1,372	-1%	14%	9%	6%	3%
3	2	BENELLI	\$1,053,114	\$1,349,210	-22%	651	982	-34%	\$1,618	\$1,374	18%	10%	12%	4%	4%
4	6	REMINGTON ARMS INC	\$517,302	\$398,705	30%	944	834	13%	\$548	\$478	15%	5%	4%	5%	4%
5	10	BROWNING	\$503,330	\$358,867	40%	281	219	28%	\$1,791	\$1,639	9%	5%	3%	2%	1%
6	5	KELTEC	\$410,756	\$484,162	-15%	625	642	-3%	\$657	\$754	-13%	4%	4%	3%	3%
7	8	CZ-USA	\$342,311	\$378,306	-10%	470	579	-19%	\$728	\$653	11%	3%	3%	3%	3%
8	4	PARDUS	\$290,704	\$519,979	-44%	1,504	4,349	-65%	\$193	\$120	62%	3%	5%	8%	19%
9	13	HENRY REPEATING ARMS	\$282,540	\$260,288	9%	357	312	14%	\$791	\$834	-5%	3%	2%	2%	1%
10	11	WINCHESTER	\$268,157	\$301,861	-11%	557	558	0%	\$481	\$541	-11%	3%	3%	3%	2%
11	9	SAVAGE ARMS	\$262,065	\$370,738	-29%	893	1,072	-17%	\$293	\$346	-15%	3%	3%	5%	5%
12	12	ARMSCOR PRECISION INC	\$245,518	\$287,959	-15%	573	618	-7%	\$428	\$466	-8%	2%	3%	3%	3%
13	15	TRISTAR ARMS INC	\$205,859	\$191,723	7%	492	360	37%	\$418	\$533	-21%	2%	2%	3%	2%
14	18	AMERICAN TACTICAL IMPOR	\$178,362	\$150,467	19%	664	450	48%	\$269	\$334	-20%	2%	1%	4%	2%
15	17	SDS	\$158,242	\$172,550	-8%	684	688	-1%	\$231	\$251	-8%	2%	2%	4%	3%
16	20	G-FORCE	\$141,291	\$93,818	51%	412	302	36%	\$343	\$311	10%	1%	1%	2%	1%
17	7	IWI - ISRAEL WEAPON INDU	\$139,524	\$390,928	-64%	114	332	-66%	\$1,224	\$1,177	4%	1%	4%	1%	1%
18	14	KALASHNIKOV USA	\$101,090	\$225,365	-55%	113	235	-52%	\$895	\$959	-7%	1%	2%	1%	1%
19	22	STOEGER	\$89,141	\$90,563	-2%	186	201	-7%	\$479	\$451	6%	1%	1%	1%	1%
20	28	WEATHERBY INC	\$88,715	\$57,937	53%	142	101	41%	\$625	\$574	9%	1%	1%	1%	0%



### SHOTGUN Retail UPC Rank


Semiaut	tomatic						
CY Rank	PY RanK	UPC	Manufacturer	Description	Sales	Quantity	Average of Price
1		860005324835	PARDUS	PARDUS PS12 12G PUMP SHTG 26" BLACK SYNTHETIC PISTOL GRIP 3+1	\$194,998	673	\$236
2	13	082442943145	BERETTA USA	BERETTA 1301 TACTICAL, SEMI AUTO	\$147,742	92	\$1,609
3	7	082442943114	BERETTA USA	BERETTA 1301 TACTICAL 12GA. 3" 24"VR CT-1 BLACK MATTE SYNTH	\$136,670	89	\$1,536
4	9	650350117158	BENELLI	BENELLI M4 TACTICAL SGA 12 18.5 GHOST RING NS COL STK 7+1	\$127,432	60	\$2,123
5	14	082442943121	BERETTA USA	1301 Tactical Semi-Auto 12GA Rail & Sling Attach 18IN BBL 6+1	\$123,971	85	\$1,458
6		082442959849	BERETTA USA	BER J32CGII A300 ULTIMA PATROL 12 19.1 GRY	\$115,681	119	\$972
7	8	650350117073	BENELLI	BENELLI M4 12GA SHTGN 18.5" PG BLK	\$115,551	64	\$1,805
8	31	082442943138	BERETTA USA	BER J131TP18C 1301 TACT PG 12 7RD	\$102,548	63	\$1,628
9		812285028774	ARMSCOR PRECISION INC	ROCKI VR70DB VR70 12GA 20 5R DB	\$88,466	206	\$429
10	3	650350117011	BENELLI	BEN M1014 LE 12 18.5 GR TS+PG	\$87,458	46	\$1,901
11		082442959832	BERETTA USA	BER J32CTII A300 ULTIMA PATROL 12 19.1 BLK	\$84,227	84	\$1,003
12	15	015813851114	MOSSBERG	MOSSBERG, 940, SEMIAUTOMATIC SHOTGUN, JM PRO, VENT RIB, FRONT FIBER OPTIC SIGHT, PRO-SERIES ENHANCED INTERNAL PARTS KIT	\$80,234	88	\$912
13	11	015813851527	MOSSBERG	MOSSBERG, 940, SEMIAUTOMATIC SHOTGUN, PRO TACTICAL, OPTIC READY, FRONT FIBER OPTIC SIGHT, PRO-SERIES ENHANCED INTERNAL	\$79,619	86	\$927
14	56	015813851138	MOSSBERG	MOSSBERG, 940, SEMIAUTOMATIC SHOTGUN, JM PRO, VENT RIB, FRONT FIBER OPTIC SIGHT, PRO-SERIES ENHANCED INTERNAL PARTS KIT	\$77,097	85	\$908
15	6	650350117943	BENELLI	BENELLI M4 12GA H20 SHTGN CERAKOTE	\$76,481	38	\$2,013
16		810070685133	REMINGTON ARMS INC	REM V3 TAC-13 12GA 13"RAPTOR GRIP W STRAP	\$75,544	71	\$1,064
17		082442967646	BERETTA USA	A300 UP 12GA 19.1in 7Rd BK	\$59,478	60	\$991
18	29	650350117967	BENELLI	Benelli M4 H2O Tactical 18.5 Titanium Shotgun 7 RD Telescoping Stock	\$59,153	25	\$2,366
19	1	818004020340	IWI - ISRAEL WEAPON INDUSTRIES	IWI TAVOR 12 BULLPUP SGA 12GA 18.5" BBL BLACK POLY FLATTOP 1-15RD MAG	\$51,210	41	\$1,249
20	5	818004020548	IWI - ISRAEL WEAPON INDUSTRIES	IWI TAVOR TS12 12GA 18.50DG 15RD ROTARY MAG	\$46,610	39	\$1,195
21	177	819644022947	AMERICAN TACTICAL IMPORTS	ATI MILSPT 410/18"" UPR KT 5RD	\$46,398	190	\$244
22		015813851619	MOSSBERG	MOSS 85161 940 PRO 12 18.5 SYN BLK	\$43,809	38	\$1,153
23	27	860005324828	PARDUS	PARDUS SS12 S/A 12G SHTG 18.5" BLACK SYNTHETIC PISTOL GRIP 4+1	\$43,692	347	\$125
24	20	015813853705	MOSSBERG	MOSSBERG, 930, SEMIAUTOMATIC SHOTGUN, SPX, FULL LENGTH STOCK W/PISTOL GRIP, EXT. MAG TUBE, PICATINNY RAIL, LPA GHOST RIN	\$41,927	44	\$953
25	12	868042198037	ARMSCOR PRECISION INC	ARMSCOR VR80 SA 12/20 BLK SYN	\$40,709	73	\$558
26	54	082442916200	BERETTA USA	BER J131C14PRO 1301 COMP PRO 12 24	\$35,652	24	\$1,486
27	28	650350117035	BENELLI	BENELLI M4 TCT 12GA SHTGN 18.5 BL	\$33,352	18	\$1,853
28	17	818004020357	IWI - ISRAEL WEAPON INDUSTRIES	IWI TAVOR 12 BULLPUP SGA 12GA 18.5" BBL FDE POLY FLATTOP 1-15RD MAG	\$32,789	27	\$1,214
29	4	811777020425	KALASHNIKOV USA	BAIK TS12B8 MP18 SNG SHOT 12 28 FC SYN	\$29,419	28	\$1,051
30	39	650350117103	BENELLI	BENELLI M4 TACTICAL SGA 12 18.5 GHOST RING NS TACTICAL STK 7+1	\$29,064	16	\$1,817







### COMBINED ANALYSIS



### Market Dynamics: Retail Sales & Distribution

#### Retail outlets are not buying back at the same rate they are selling through

#### Retail

- "Right sizing" inventory levels and assortment
  - Prices are dropping
  - Year over Year sales down except Rifle. Shotguns smallest loss.
    - Field applications
- Concerns over disposable income


#### Distribution

- Do distributor inventories reflect broader assortments or newness? Does the retailer have a reason to buy?
- Ammunition and select firearms are starting to ship at a much higher rate. Will this impact availability and cause panic buying or will it be a way to help normalize inventories



### Market Dynamics: Retail Sales & Distribution

Combined Report CLX					DLX		Account Plans				
CATEGORY	АМТ	QTY	AUR	АМТ	QTY	ASP	SHIPMENTS	INVENTORY	PRODUCTION PLANS		
HANDGUN	16.0%	-12.8%	-4.2%	-11.9%	-15.7%	4.5%					
SEMIAUTOMATIC	-15.1%	-12.4%	-3.2%	-14.1%	-16.5%	2.9%	Are my plans a	t conditionds &			
REVOLVER	2.0%	-4.4%	4.7%	14.0%	-4.3%	19.1%	trends				
All Other	5220.0%	-42.4%	-17.0%	-44.1%	-39.4%	-7.7%					





### THANK YOU

**NASGW Expo & Annual Meeting** 

Sponsored by:



